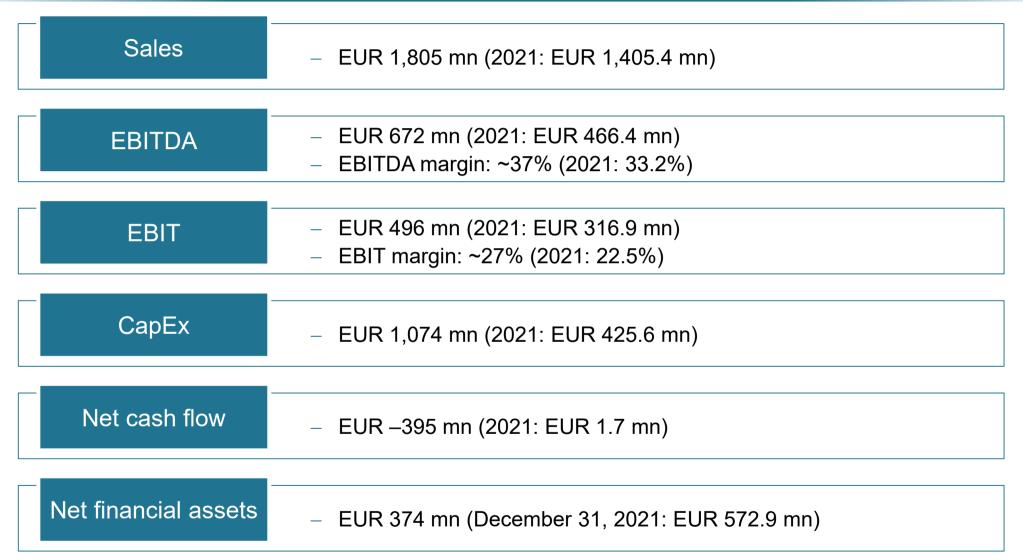


Siltronic AG
Preliminary Financial Figures FY 2022

February 2, 2023

Highlights 2022: Preliminary financial figures FY 2022





Highest sales and EBITDA in Siltronic's history

Q4 2022 comments

- Sales in Q4 on Q3 level
- Higher Capex due to expansion projects
- ASP stable
- ▶ High loading in 200- and 300 mm

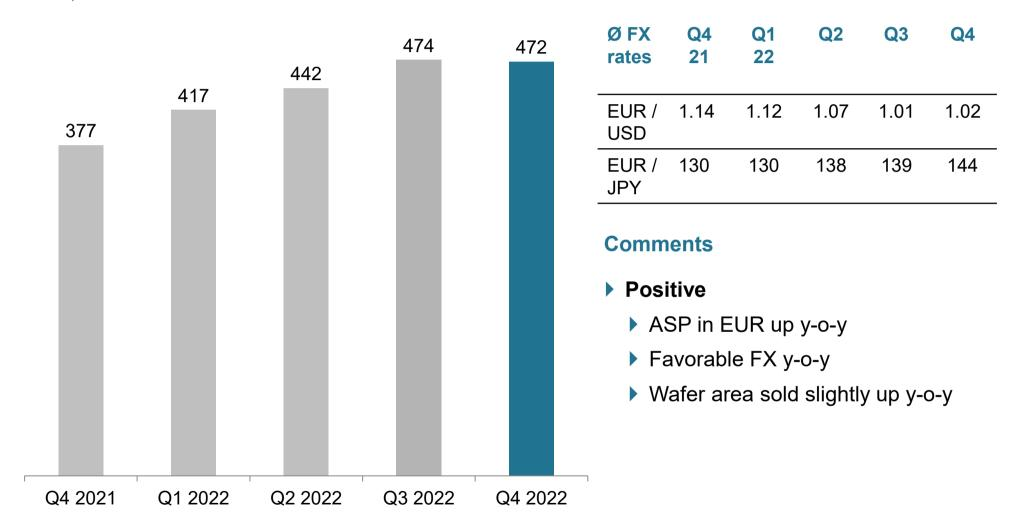
Full year 2022 comments

- Price increases due to high demand
- Overall positive FX impact
- ▶ EUR 50 mn one-time income (Termination fee)
- Cost increase for energy, raw materials and supplies as well as higher depreciations
- Strategic projects proceeding well
 - FabNext in Singapore on schedule and budget
 - New crystal pulling hall in Freiberg progressing well



Record sales due to higher prices and FX tailwind in 2022

Sales, in EUR million





EBITDA increased EUR 205 million in 2022

EBITDA margin in %; EBITDA in EUR million



FY 2022 comments

Positive

- ▶ ASP in Euro up y-o-y
- Overall favorable FX y-o-y
- ▶ EUR 50 mn one-time income in Q1 (Termination fee)

Negative

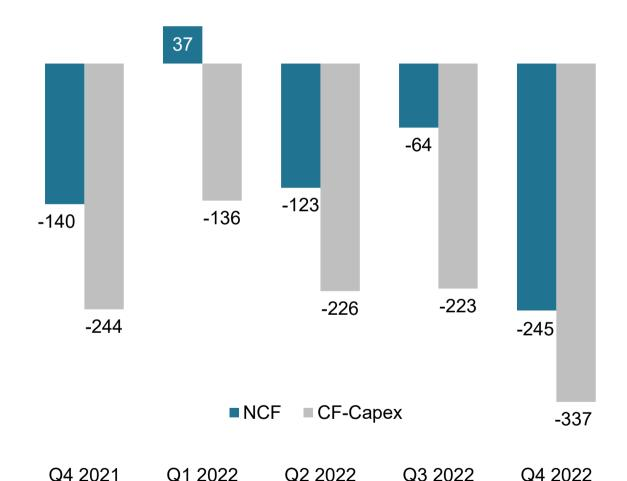
 Cost increases for energy, raw materials and supplies

EBITDA excluding effects relating to GlobalWafers tender offer



Net cash flow down due to invest projects

NCF and CF-Capex, in EUR million



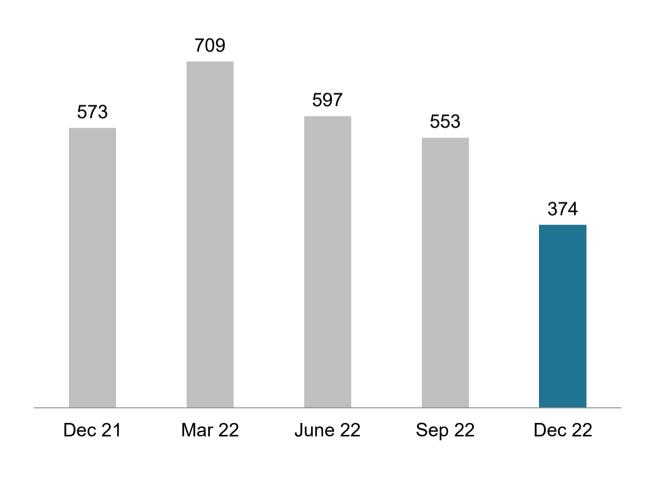
FY 2022 comments

- Net cash flow of EUR –395 mn significantly down y-o-y (as expected)
- Capex of EUR 1,074 mn resulted in cash flow for capex of EUR 923 mn related to:
 - FabNext project (Singapore)
 - Expansion of crystal pulling hall (Freiberg)
 - Capability enhancement
- Significant increase in accounts payable due to high capex in Q4



Net financial assets decreased by roughly EUR 200 mn in 2022 due to high payments for invest projects and dividend

Net financial assets, in EUR million



Q4 2022 comments

- Strong operational cash flow
- ▶ Net cash flow EUR –245 mn
- ▶ CF-Capex EUR –337 mn
- Customer LTA prepayments (excluded from net cash flow)
 - received EUR 106 mn
 - returned EUR 8 mn



2023 with good start, higher unit cost and some end market weakness

2023 challenges and opportunities

- Good start into 2023, demand for 200- and 300 mm wafers remains high, although some customers see weaker demand in H1
- Further unit cost increase due to inflation
- High capex due to front loaded spend for invest projects (similar level to 2022)
- Positive effect of slightly rising prices offset by FX effects
- ▶ Negative impact of weaker US-Dollar (an average USD/EUR of 1.10 in 2023 would reduce sales by EUR 65 mn in 2023 (2022 average 1.05))



Contact and Additional Information

Issuer and Contact

Siltronic AG Einsteinstraße 172 D-81677 München

Investor Relations:

Verena Stütze

E-mail: investor.relations@siltronic.com

Tel: +49 89 8564-3133

Additional Information

ISIN: DE000WAF3001

WKN: WAF300

Deutsche Börse: WAF

Listing: Frankfurt Stock Exchange

Prime Standard

Financial Calendar 2023

March 9 Annual Report 2022

May 5 Annual General Meeting

May 11 Q1 2023 Quarterly Statement

July 27 H1 2023 results







Disclaimer

The information contained in this presentation is for background purposes only and is subject to amendment, revision and updating. Certain statements contained in this presentation may be statements of future expectations, future financial performance and other forward-looking statements that are based on management's current views and assumptions and involve known and unknown risks and uncertainties. In addition to statements which are forward-looking by reason of context, including without limitation, statements referring to risk limitations, operational profitability, financial strength, performance targets, profitable growth opportunities and risk adequate pricing, words such as "may", "will", "should", "expects", "plans", "intends", "anticipates", "believes", "estimates", "predicts", "continue", "projects" or "seeks", "potential", "future", or "further" and similar expressions may identify forwardlooking statements. By their nature, forward-looking statements involve a number of risks, uncertainties and assumptions which could cause actual results or events to differ materially from those expressed or implied by the forward-looking statements. These include, among other factors, changing business or other market conditions, currency and interest fluctuations, introduction of competitive products, poor acceptance of new products and services, change of the corporate strategy and the prospects for growth anticipated by the management. These and other factors could adversely affect the outcome and financial effects of the plans and events described herein. Statements contained in this presentation regarding past trends or activities should not be taken as a representation that such trends or activities will continue in the future. Siltronic AG does not undertake and does not intent to undertake any obligation to update or revise any statements contained in this presentation, whether as a result of new information, future events or otherwise. In particular, you should not place any reliance on forwardlooking statements which speak only as of the date of this presentation.





SILTRONIC AG | Einsteinstrasse 172

81677 Munich Germany